



SPANNE

SPLITT

0445120050 Injector CRIN3-18 Technical File

 $\mathcal{G}^{\mathbb{R}}$

augent's stant's
1.0445120050 Injector's Introduction
1 1 0445120050 Injector's Basic Information
1.2. 0445120050 Injector's Common Part Number
1.4.0445120050 Injector's Parameter
1.5.0445120050 Injector's Specifications and Dimensions
1.6. 0445120050 Injector's Quality Control
1.7. 0445120050 Injector's Customized Service
1.8.0445120050 Injector's Packing List and Package Size
1.9.0445120050 Injector's Testing Standard and Certificate
1.11.0445120050 Injector's Manufacturer 6
2.0445120050 Injector Technical Support
2.0445120050 Injector Technical Support
2.2.0445120050 Injector's Application Scenarios7
2.2.0445120050 Injector's Application Scenarios
2.4. 0445120050 Injector 's Reasons for Not Working Normally
2.5. 0445120050 Injector 's Causes of Damage
2.5. 0445120050 Injector 's Causes of Damage
3.0445120050 Injector's Purchase and Delivery
3.2.0445120050 Injector's Main Sales Markets
3 2 04/5120050 Injector's Declaration Pequirements
3.3.0445120050 Injector's Declaration Requirements
3.4.0445120050 Injector's Shipping Ways
3.5.0445120050 Injector's Lead time
3.6.0445120050 Injector's Logistics Time for Destination Out of China's Areas
3.7.0445120050 Injector's Packing
4.0445120050 Injector's Storage Standard 11
5. Company Information
5.1. Company Introduction
5.2. Salesmen's Contact Information
6. Copyright Statement 13
24020, 24200, 24200, 24200, 24200, 24200, 24200, 24200, 24200, 24200, 24200, 24200, 24
Strade, Strade, 24 mar. Strade,
SAPRALL SARALL SA
. Then Then Then Then Then Then Then Then

Mob/WhatsApp: +86 13410541523 Email : <u>ruby@shumatt.com</u> © 2022 Shenzhen Shumatt Technology Co., Ltd

0445120050 Injector CRIN3-18 Technical File

SAUDE

SPURA

1.0445120050 Injector's Introduction

-18⁻⁵⁵ appen appen - All All 1.1. 0445120050 Injector's Basic Information

Title	China made new high quality diesel injector 0445120050 fuel injector CRIN1-14/16
SKU 1 🔗	G1W20445120050
SKU 2	W20000B2B120050
1.2. 0445120050 Ir	njector's Common Part Number water and

1.2. 0445120050 Injector's Common Part Number

(1) Injector's Exchange Information

(=)		<u></u>
Injector Part Number	Universal Part Number	Re-manufactured Part Number
0445120050	0445120185	0 986 435 518
0445120050	0445120193	0 900 435 510
	17 617 617 617 617 61	

(2) Injector's Application Information 100

Injector Part Number	CUN	MINS Car Nu	mber	DODGE Car Number	RAM Car Number
0445120050	3 999 834	3 999 832	3 970 985	St and lost and	· mi .mi .
0445120185	4 981 076	ST. 3	Star. Star	sr sr sr	ar ar ar
0445120193	5 253 220	5253220- NX	alaran salaran	68002 012AA/68069 384AA/68002 012AB/R8069384AA/68 027 067AA/68027 067AB	6806 9384AA/6800 2012AA/6800 2012AB/R8069384 AA
0 986 435 518	5 253 220	DATT STREAM	NUMBER SPECIE	68002 012AA/68002 012AB/05253 220/68027 067AA/68027 067AB/5253 220/68069 384AA/R8069384AA	5 253 220/R8069384AA/68 00 2012AA/6800 2012AB/6806 9384AA
Strange Strange	all all all	an star i	States - States	Strange Strange Strange	at at a start of

(3) Injector's Part Number Common Writing

0445120050, 0 445 120 050, 0445 120 050, 0445120 050, 0 445120050, 0 445120 050, 0445120185, 0 445 120 185, 0445 120 185, 0445120 185, 0 445120185, 0 445120 185, 0445120193, 0 445 120 193, 0445 120 193, 0445120 193, 0 445 120193, 0 445120 193, 0 986 435 511.3.0445120050 Injector's Matching Information and a start as an and as a start as a start

	- C.L.	- C23	10273	- 600 - 600 -		- C. A.		- C273	10223	1020	1000
iical brand	Series	Car Model	Engine Model	Production date	Power KW	Horse power	Emission Standards	Manufacturer	Emissions (L)	Cylinde r	Power SourceV
DODGE		Ram 3500 6.7 Pickup		2006/09- 2008/08	261	355			6.7	6	12
		di sa	6			all is	d at	al at	i se		5

1.4.0445120050 Injector's Parameter

Adaptation System: Common Rail System

Injector Series: 120 Series

Mob/WhatsApp: +86 13410541523 Email : ruby@shumatt.com © 2022 Shenzhen Shumatt Technology Co., Ltd

Parameter Performance: CRIN3-18 Matching Accessories: Gasket F 00R J01 453 (7.73*14.36

Injector Type: Electromagnetic Injector Support System Maximum Pressure: 1,800 Vehicle Configuration Information: CUMMINS/DODGE/RAM

1.5.0445120050 Injector's Specifications and Dimensions Injector Size: 21.5cm*4 cm *4 cm = 344cm³ (L*W*H=V) Injector Net Weight: 0.55kg Gross Weight: 0.6kg Injector Quality: China Made Brand New Package Size: 28cm*7 cm *7 cm = 1372 cm³ Injector Type: Diesel Common Rail Injector A.MART MOQ: 4 Pieces

1.6. 0445120050 Injector's Quality Control

(1) Injector Testing

All injector spare parts are tested for electrical characteristics, accuracy, high temperature, low temperature, withstand voltage, leakage, durability, and various working conditions. (2) Injector Assembling

And the quality control of the injector production and installation process, our company strictly follows the standard product installation data and product installation steps to install, such as injector stroke test, injector solenoid valve tightening torque, injector nozzle tightening torque, 175875

SPACE.

(3) Injector Inspection

ar Ch

277572 The factory inspection of the injector is undergone full inspection, random inspection, and batch inspection three inspections. Different brands of test benches are used to test the same fuel injector for a total of no less than three times for factory inspection, and the fuel injector installation testing environment are progressed in dust-free workshop.

1.7. 0445120050 Injector's Customized Service

atter atter .

(1) Injector's Customized Service: Meet the customized needs of OEM manufacturers for shell lettering, logo engraving, injector internal packaging, injector external packaging and labels customized, etc.

		Consecution of the second seco	5518 050	-75 -175		M Harris and Andreas Andre Andreas Andreas
Injector nozz	zle engraving	house lettering I QR code	solenoid valv ngraving	/e	Injector bo	x and label

The purchased of customized injector are not less than 10 pieces.

Mob/WhatsApp: +86 13410541523 Email:ruby@shumatt.com © 2022 Shenzhen Shumatt Technology Co., Ltd

Customized injector packages no less than 1000 pieces.

 $\sim 10^{-1}$ 18 C Customized products involve the need of specify logo, the OEM manufacturer needs to provide trademark authorization and the sample of logo image file.

A Once the customized fuel injector is sold, it cannot be returned or exchanged if there is no quality problems. $S^{(i)}$ Store Store Store Store Store

1.8.0445120050 Injector's Packing List and Package Size

1) Injector	1.100	- CO.			100 C	No.	- California - Cal	1997			
No.		1				- 2	10 ⁻¹		- 3		
al is	୍ କ				10						\leq
and a second second			- Aller	19	Sec. and		differ .	all the			
Image	2			•	2.0) ²¹	241		3	- 7
- A.	15			-	25		d.				÷,
Name	-1.S	Fuel In	iector			O-Ring	- Aller	all the second		R J01 453	
Name	260.1	- uer m	Jector	104	Ensure to m	•	20.	Su G	asket r UUI	N JUL 433	- 1
					standard of					ed to ensur	
Description	Fuel injec	tor part num	ber: 04451	20050			the injector			e injector ca	p e
a. Sur.	Sec.	22	1977 - C	32.00	and the eng		\$7°~	and the	engine	32	
No.		4				5			6		
all all	17				25	1	.25				Q,
Store	- 37		100 A	- 32.00			· · · · ·	-35 ⁸⁰⁰⁰ -			
Image											
di a	0				15		e d				c^{2} .
Stor - Stor					80		20° .	Robert			
Name	No	ozzle Protect	ive Cover Ca	ip 👘	Injector Ho	use Protectiv	e Cover Cap			Protective Ca	
Description	Protect n	ozzle holes fi	rom		Protect oil i	nlet from				d valve body	
Description	being pol	luted and blo	ocked	S	being pollut	ed and block	ed	externa		ig damaged b	зу
No.	- Star	- 200-		- 600	-900	8	- 60	externa	9		_
					1.000	1000	106				_
all all	r 🗖	XC/	1.3%		5		65	1			
an alam	5	8	2	19.30°	18			St 1			
Image	1	DV	(m)		- X.						
di s	ri 🛛	XIEI X	X		. A 180		1				
3 ^{90°} A1 ⁹³	1			33	· ·		- 10 Bri	de	E LU	r	
Name	59.1	VCI Anti-	rust Bag	20		Bubble Bag	54	241	Injector Pa	cking Box	_
Description	Prevent f	uel injector f		1	Prevent the	injector fron		Place in	jector and ir		20
Description	rusting	61 - Al	81° - 20	01	damaged by			accesso	ries	84 - Land B	N^{n}

A Minors are forbidden to use the fuel injector assembly, O-ring, gasket, nozzle protective cover, fuel injector house protective cover, solenoid valve protective cover, VCI anti-rust bag, and air bubble bag to SAUTH 571.302 avoid personal injury. -34⁵⁰¹

O-ring and gasket are disposable installation accessories, and need to be replaced for NUTRE C 17750 re-installation. LEFT?


▲ The nozzle protective cover, the injector house protective cover, and the solenoid valve protective cover are recyclable accessories that can be reused.

VCI anti-rust bags and bubble bags are non-degradable materials, please dispose of them properly after using.

The injector and the installation parts should be coated with appropriate sealing oil during installation.

(2) Injector Box Size AND THE

Mob/WhatsApp: +86 13410541523 Email:ruby@shumatt.com © 2022 Shenzhen Shumatt Technology Co., Ltd



1.9.0445120050 Injector's Testing Standard and Certificate

We can provide the factory quality inspection test report of each injector to ensure that each injector delivered meets the engine performance indicators.

	· SHARAT
承伸全北:	
単語: 加速: 作品: 松淵人: 編が増加し.	- Stand
世話: 法检单位. 待真: 善户姓名:	
해려보요. 요산 음속: #### 고산 등부터 등:	- Strand, Str
▶‱A:	1100 1100 1100 1100 1100 1100 1100 1
2023年8月11日、2023日255111 単数年2月11日、5月1日、日本市の支払税 第日第三5日の中国 1528年7月12日 1528年71557、3月1日、	SHOWER
Note: β ≠ β(β) O →→→→ ψ Not: 2015 201444 O →→→→ ψ TL: 20.4 56.05 O →→→→ ψ E1: 101 201441 O →→→→ ψ E2: 101 201441 O →→→→ ψ E2: 101 201441 O →→→→ ψ	STREAM STREAM STREAM STREAM STREAM STREAM STREAM STREAM STREAM STR
1 1 1	

1.10.0445120050 Injector's Warranty Instructions

(1) . Product Warranty Conditions and Instructions

It is necessary to provide pictures, videos, or test reports detected by the injector inspection equipment when the injector is abnormal during use as evidence to feed back to the salesman.

ch.

Abnormal conditions are properly explained such as: 1.Smoke, 2. Engine shake, 3. Difficulty starting the engine, 4. Engine noise, 5. oil leakage etc.

The The Area and

(2) . Injector Warranty Coverage

Mob/WhatsApp: +86 13410541523 Email : <u>ruby@shumatt.com</u> © 2022 Shenzhen Shumatt Technology Co., Ltd

Tel: +8675523215133 Website : www.shumatt.com

ant and anti-

Within 15 days after customer receives the 0445120050 injector, if there is a performance failure and the product has no appearance damage, customer can choose to replace it or repair it;

If the 0445120050 injector has performance problems during the warranty period (3 months), and it is confirmed that it is product's problems after testing, you can contact our salesmen to replace the same model or a reworked product with the same performance for free;

If the injector house has obvious scratches, it can only be repaired and it will be returned as it is if the Store. product is confirmed to be fault-free. - State - State

▲ Tips: For products not covered by warranty, our company can provide paid maintenance services. For products after paid repaired, the same performance problem will have a free warranty period within 3 -97 months from the date of repairing.

(3) . Injector Out of Warranty Coverage

The warranty period has expired.

3830 Injector failure caused by high temperature, high pressure, humidity, rain and snow, saline-alkali land, 1000 C WART'S earthquake, and used in abnormal environment.

Customer disassembles or repairs the injector personally resulting in damage to the injector.

Injector damage caused by man-made reasons (throwing, strong magnetic field magnetization, set fire). Injector failure or injector damage caused by non-injector design, technology, manufacturing, quality and other issues.

Injector failure due to system pressure exceeding system approved pressure.

Injector failure caused by system voltage exceeding approved voltage.

Injector failure caused by impurities (water, lead, aluminum powder, iron powder, sulfide) in the system SPARS fuel exceeding the standard requirements. 38.00

Injector failure caused by not installing according to the tightening torque specified in the vehicle engine maintenance manual (the tightening torque is too large or too small).

Injector failure caused by not following the installation angle specified in the vehicle engine maintenance manual. 42 - E

Injector failure caused by not following the cleaning requirements specified in the vehicle engine maintenance manual.

Injector failure caused by failure to replace consumable parts as specified in the vehicle engine maintenance manual.

Injector failure caused by not complying with the intake system fit clearance and exhaust system fit clearance requirements specified in the vehicle engine maintenance manual.

Failure to replace the consumable parts and the fitting clearance of the oil inlet system pipeline and the fuel injector connection in accordance with the fuel intake system specified in the vehicle engine maintenance manual.

1.11.0445120050 Injector's Manufacturer

Injector's manufacturer: Shenzhen Shumatt Technology Co., Ltd

2.0445120050 Injector Technical Support

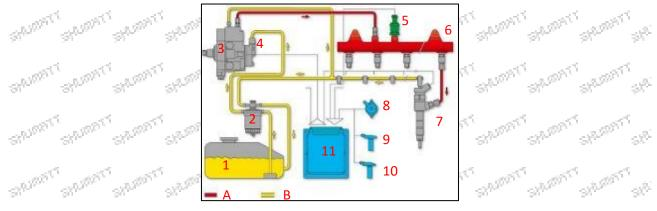
17.75 C and Charles dit C 2.1.0445120050 Injector's Part Number Location

1) E.g.: The injector part number see as follows

Mob/WhatsApp: +86 13410541523 Email:ruby@shumatt.com © 2022 Shenzhen Shumatt Technology Co., Ltd

2.2.0445120050 Injector's Application Scenarios

Common rail system is an oil supply method refers to the diesel oil from the fuel tank sucked out by the gear pump through the oil-water separator and the gear pump to diesel fine filter, high-pressure pump, common rail pipe, and fuel injector, all together with the closed-loop fuel supply system composed of sensors and ECU that completely separates the generation of injection pressure and the injection process from each other.



	5 25 2	ø	Pic Pic	: No. 1		15	15 N.
No.	Name	No.	Name	No.	Name	No.	Name
1	Tank	c ⁵	Common Rail Pressure Sensor	9	Engine Crankshaft Sensor	A	High Pressure Oil Circuit
2	Diesel Filter	6	Common Rail Pipe	10	Camshaft Sensor	B	Low Pressure Oil Circuit
3	High-Pressure Pump	ر ۲	Injector	11	ECU Electronic Control Unit	1700	and and
4	Fuel Gear Pump	- 8	Accelerator Pedal	al an	all all all	e de	n der de

2.3.0445120050 Injector's Installation

(1) .0445120050 Injector's Installation Precautions:

▲ The replacement of the fuel injector must strictly follow the electrical system, the approved pressure of the low-pressure fuel intake system, the approved pressure of the high-pressure fuel circuit system, and fuel system replacement consumables requirements (including the low-pressure fuel circuit system filter and the high-pressure fuel circuit) specified in the vehicle engine maintenance manual,

5²⁰

A Replacement of wearing parts of the fuel system, cleaning requirements for the connection between the fuel system and the injector, the fitting clearance of the fuel injector connection, the installation angle and tightening torque of the injector, the fitting clearance of the intake system, and the fitting clearance of the exhaust system to ensure the service life of the engine and the normal operation of the injector.

▲ When installing the fuel injector on the engine, it is necessary to clean the engine block, cylinder head and other parts connected to the fuel injector, and ensure that there is no dust, carbon deposits, water, rust spots, etc.

Mob/WhatsApp: +86 13410541523 Email : <u>ruby@shumatt.com</u> © 2022 Shenzhen Shumatt Technology Co., Ltd

▲ Before installing, check whether the fuel injector nozzle gasket has been replaced and installed on the fuel injector.

When installing the fuel injector, apply lubricant between the fuel injector, fuel nozzle sealing gasket and O-ring.

Without replacing new gasket can lead to: deformation of the tight cap of nozzle, deformation of nozzle, deformation of nozzle, deformation of nozzle orifice, oil leakage and air leakage, which will cause serious damage to the fuel injector and nozzle to break and cause damage to the engine.

▲ When installing the injector on the engine, please carefully check the components related to the installation of the injector, such as the injector pressure plate, screw, injector rod and other accessories are not deformed, and install it in strict accordance with the operation steps of the engine maintenance manual.

▲ It is forbidden to operate the bare injector for a long time in an environment with serious dust pollution and corrosion to iron products.

• It is forbidden to operate the bare injector for a long time in a strong magnetic field environment.

2.4. 0445120050 Injector 's Reasons for Not Working Normally

(1) There is air in the oil circuit of the engine fuel system.

(2) Vehicle oil pump oil supply system is not normal.

(3) Engine common rail system oil leakage or pressure limiting valve damage.

(4) There is a short circuit, cutting out and poor contact in the wiring harness connected to the fuel injector of the vehicle.

(5) The long-term placement of the injector causes the anti-rust oil to solidify, and the internal components are stuck or the oil holes are blocked.

A Before installing, carefully check whether other components in the common rail system except the fuel injector are damaged so as to prevent the fuel injector from not working properly after being replaced.

2.5. 0445120050 Injector 's Causes of Damage

(1) Didn't operate properly according to engine maintenance manual during disassembly or installation, resulting in damage to the injector .

(2) The fuel oil used for the vehicle does not meet the standard cause damage to the injector, such as: the water content in the fuel oil exceeds the standard, iron powder, aluminum powder, sulfide impurities exceed the standard, etc.

(3) The engine is not regularly maintained according to the engine maintenance manual (please refer to the vehicle maintenance manual for the maintenance mileage). For example, failure to replace the lubricating oil of the engine system for a long time will cause abnormal wear of the engine, excessive exhaust gas volume or a large amount of carbon deposits inside the engine. The filter is not replaced during maintenance or the replaced filter cannot reach the original filter standard. all above reasons can cause damage to the injector.

(4) The abrasion of the oil pump produces iron powder and aluminum powder enter the fuel injector and cause damage to the fuel injector.

(5) The deformation and abrasion of fuel tank result in iron powder or aluminum powder entering the fuel injector and causing damage to the fuel injector.

(6) The fuel injector is damaged due to replacement or adjustment of the relevant parts of the fuel injector. For example, the valve clearance does not meet the standard after the engine is repaired, the replacement or modification of the wiring harness connected to the injector fails to meet the original standard.

(7) The engine is overheated and overloaded for a long time working results in damage to the fuel injector.

(8) The injector will be damaged naturally at the end of its working life.

(9) The injector is magnetized (injector parts' magnetic exceeded) causing the injector to not work properly. A Before replacing the fuel injector, please check the engine parts carefully according to the engine maintenance manual to avoid the fuel injector being damaged again after replacement. $S^{0,i}$ $S^{(r)}$

2.6.0445120050 Injector's Technical Support Obtaining Methods

(1) Injector Technical File, visit <u>http://shumatt.com</u> to get the technical file.

(2) Injector Technical Videos

125 all h 1000 18 C -17 B Facebook: Visit https://www.facebook.com/hison.li to get the technical videos, constantly follow can get more information.

YouTube: https://www.youtube.com/channel/UCByvYBx7VjV_mAfxh_Hu-aw_to get the technical videos, constantly follow can get more information.

Shumatt: Visit <u>http://shumatt.com</u> to get the technical videos.

(3) Injector Information Query Software

TruckBook Parts EPC APP, Android/Apple App Store download and install, visit http://shumatt.com to get REPRESE REFERENCE the download and installation tutorial

(4) Search The fuel injector test data through TruckBook Parts EPC APP.

3.0445120050 Injector's Purchase and Delivery

:55 0555 and a 3.1.0445120050 Injector's Purchase Payment Term

Payment Terms: T/T, PayPal, Alipay, WeChat

Please contact our salesmen for specific payment information.

3.2.0445120050 Injector's Main Sales Markets

120 Injector main sales markets: Asia, Europe, North America, South America, Africa etc.

3.3.0445120050 Injector's Declaration Requirements

177 Bar and water Shumatt can assist customers to provide the following documents for import customs clearance: contract, invoice, packing list, bill of lading, insurance policy, certificate of origin, etc.

STAL STALL STALL 3.4.0445120050 Injector's Shipping Ways

Destination in China areas: SF Express, Debon Express, the corresponding logistics company can be provided 31¹⁰⁰ according to customer requirements in special cases.

Destinations out of China's areas: DHL, UPS, FedEx, TNT air, ocean or other shipping methods required by customers.

3.5.0445120050 Injector's Lead time

Lead time: Send out within 3 – 7 working days after receiving payment (Except for special products and special cases).

All a start with a start with a start

The The The The 100 di la 3.6.0445120050 Injector's Logistics Time for Destination Out of China's Areas

DHL Logistics Time :

Mob/WhatsApp: +86 13410541523 Email:ruby@shumatt.com © 2022 Shenzhen Shumatt Technology Co., Ltd

SHUMT	TT	She	enzl	nen Shumatt	Technolog	gy Co	. <i>,</i> Ltd				
Country or Regio Departure	Country or Region of Hong Ko Departure China		•	Other Countries or Regions of Asia	Australia and New Zealand		Europe America		Other Countries		
China's Mainlar	nd	7 Day	'S	7 Days	8 Days		8 Days 8-12 Days		7-10 Days		
UPS Logistics Ti	me:	Country	or R	egion of Departure	e: China's Ma	inland	and and	5 ⁵ - 6	NT STATE		
Country of Destination		mated al Time	Co	ountry of Destination	Estimated Arrival Time	Cou	ntry of Desti	nation	Estimated Arrival Time		
Japan	3 [Days	and a	UK S	5-7Days	с. 	Egypt	50 . 1	5-7 Days		
Turkey	5-7	Days		Singapore	3 Days	She.	Switzerlan	a super	5-7 Days		
Bahrain	5-7	Days		Latvia	7-10 Days	4	New Zealan	ıd	7-10 Days		
Sri Lanka	5-7 Days		5-7 Days		(⁶)	Thailand	3 Days		Austria		5-7 Days
Romania	5-7 Days		Vietnam		3-5 Days		Estonia		5-7 Days		
Malaysia	3-5 Days		Israel		5-7 Days	- 	Mexico	e sali	7-10 Days		
France	5-7	Days	America		5-7 Days	United Arab Emirates		irates	5-7 Days		
Italy	5-7	Days	and the	Netherlands	5-7 Days	рі. 	Bengal	all in	7-10 Days		
Lebanon	5-7	Days		Philippine	3-5 Days	Stor.	Greece	Sec.	7-10 Days		
South Korea	3 [Days	2	Spain	5-7 Days	d.	Myanmar		5-7 Days		
Canada	5-7	Days		Germany	5-7 Days	3100	Saudi Arabi	a A	7-10 Days		
Portugal	5-7	Days		Australia	5-7 Days	5-7 Days South Afri		а	7-10 Days		
Denmark	5-7 Days		99°)	Belgium	5-7 Days	Ukraine		n" and	7-10 Days		
India	7-10) Days		Qatar	7-10 Days	-	Poland		5-7 Days		
Indonesia Kuwait	- 2017	Days) Days	100	Morocco	7-10 Days	r. Strife	Pakistan	r" and	7-10 Days		

The logistics time is for reference only, subjects are according to the actual arrival.

3.7.0445120050 Injector's Packing

Domestic express packaging: Usually wrapped in waterproof scotch tape, such as picture No.2. **International express packaging:** Wrapped with waterproof yellow tape After wrapping the black protective film, such as picture No. 3.

Pallet Shipping: Use fumigation free and recycling trays that meet export requirements, and use white wrapping protective film to wrap and bind with cable ties for the outside, such as picture No. 4,

also, the products can be packaged according to customers' requirements.
The packing tray is made of plastic and can be recycled.


Transparent tape, yellow tape, black wrapping protective film, white wrapping protective film are non-degradable materials, please dispose of them properly.

Minors are prohibited from using transparent tape, yellow tape, black wrapping protective film, and white wrapping protective film to avoid personal injury.



Mob/WhatsApp: +86 13410541523 Email : <u>ruby@shumatt.com</u> © 2022 Shenzhen Shumatt Technology Co., Ltd Tel: +8675523215133 Website : www.shumatt.com

STRATIST



Pallet Shipping: Use pallet that meet export requirements, and use white wrapping protective film to wrap and bind with cable ties_all^{or} all^{or} .1.9°

4.0445120050 Injector's Storage Standard

(1) Choose a suitable storage place

1995 T The warehouse and cargo yard where the fuel injector is stored should be kept clean and dry, and away from the factory buildings that generate harmful gases and dust; do not mix with acids, alkalis, salts and other substances; the storage place should have a good drainage system; the cargo yard should be flattened with gravel or furnace ash etc. to enhance the water permeability of the surface layer to keep the reservoir area dry. States States.

(2) Strict requirements of warehousing

Strict inspections should be carried out when the fuel injectors are put into storage, the surface cleaning work should be done well to remove water traces, oil stains, ash and other dirt, remove the rust and do antirust treatment in time. Packaged injectors must be protected from damage.

(3) Keep the warehouse dry and preventing moisture

Mob/WhatsApp: +86 13410541523 Email:ruby@shumatt.com © 2022 Shenzhen Shumatt Technology Co., Ltd

Tel: +8675523215133 Website : www.shumatt.com The relative humidity is usually below 70% for the fuel injectors placed in the room, and the corrosion of the fuel injectors is significantly reduced.

Injectors must be stored in the warehouse, and they are forbidden to store in the same warehouse with commodities with high water content.

(4) Stack Properly

After the injector is exposed to rain, the corrosion rate will increase significantly. The purpose of sealing is to isolate the injector from rainwater and humid air, so the warehouse window should be checked in time to avoid rainwater entering the warehouse

If the fuel injector package is damaged, it should be repaired or replaced; when the package is damp, the packaging material should be dried; if the original anti-corrosion and oil applied at the factory is found to be damaged or dried up, it should be cleaned and re-applied oil in time.

- ▲ It is forbidden to leave the injector exposed in the air for a long time.
 - It is forbidden to store acids, alkalis, salts and other substances together with the injector.
 - The unpacked fuel injector must be rust-proof during secondary storage.

5. Company Information



Mob/WhatsApp: +86 13410541523 Email : <u>ruby@shumatt.com</u> © 2022 Shenzhen Shumatt Technology Co., Ltd

Email: ruby@shumatt.com

Website: www.shumatt.net

Shenzhen Office: 11-12, Floor 14, Building 13, Qinchengda Building, Exit A, Honglang North Subway Station, Bao'an District, Shenzhen, China's Mainland

Shenzhen Office: Room 428-430, Building B, Huafeng Zhigu Technology Industrial Park, Exit B, Fuyong Metro Station, Bao'an District, Shenzhen, China's Mainland

Hong Kong Office: Jianfa Street Industrial Zone, Tuen Mun, New Territories, Hong Kong, China

• After-sales Service Address: Please contact our salesmen to obtain and provide the corresponding product maintenance reasons (Reference: <u>1.10.0445120050</u> Injector Warranty Instructions)

No.	Name	WeChat/WhatsApp	Email	Facebook	YouTube
1	Ruby	+86-13410541523	ruby@shumatt.com	Hison Li	Hison Li
2	lvy	+86-18025299821	sales@shumatt.com	Ivy Shumatt	Shumatt IVY
3 3 1000	Rebecca	+86-18025349821	sales01@shumatt.com	Rebecca SHUMATT	SHUMATT Rebecca
4	Janny	+86-18028749821	sales02@shumatt.com	Janny shumatt	Janny Shumatt
5	Sam	+86-13316859821	Sales8@shumatt.com	Shumatt Sam	Sam Shumatt
6	Natalie	+86- 18938945856	sales15@shumatt.com	Shumatt Natalie	Lin Natalie
7	Ada	+86-1342286353	sales5@shumatt.com	Shumatt Ada	Ada Shumatt
8	Hison Li	+86-18318811871	web@shumatt.com	Hison Li	Hison Li
9.000	Mecca	+86-18938948618	sales11@shumatt.com	Shumatt Mecca	Shumatt Mecca
10	ST Eric S	+86 18319033618	sales3@shumatt.com	3 St.	- 91° - 91°
11	Wayne (Joaquín en español)	+86-13316959821	wayne@shumatt.com	shumattwayne	Wayne Shumatt
12	Sylvia	+86 18312499884	sales6@shumatt.com	and and	and the set
-91	Su. Su. St	Visit http://shumatt.com to ob	tain the latest information of salesmo	en	- 90°
		PS: Shumatt's sales-men's e	mails are all end with @shumatt.com	ı	

5.2. Sales-men's Contact Information

6. Copyright Statement

The copyright of any contents (including but not limited to parameters, data, text, charts, images, sounds or videos, etc.) provided in "0445120050 Injector CRIN3-18 Technical File" belong to Shenzhen Shumatt Technology Co., Ltd. Without the prior written permission of Shenzhen Shumatt Technology Co., Ltd., you are not allowed to modify any contents in "0445120050 Injector CRIN3-18 Technical File" in any way. At the same time, any conditions to spread, repost, display the contents of "0445120050 Injector CRIN3-18 Technical File" in any way. At the same time, any conditions to spread, repost, display the contents of "0445120050 Injector CRIN3-18 Technical File" should indicate that the cited article is from Shenzhen Shumatt Technology Co., Ltd., Any actions failure to follow above conditions to use "0445120050 Injector CRIN3-18 Technical File" will violate the "Copyright Law of the People's Republic of China" and other laws and regulations and the provisions of relevant international conventions.

States.

SPACE

510,500

SPREEDENT

519.29575

 $a^{\mu \prime}$

Mob/WhatsApp: +86 13410541523 Email : <u>ruby@shumatt.com</u> © 2022 Shenzhen Shumatt Technology Co., Ltd